

#### **GENERAL OPTIONS** Acrylic Colors: White Standard Biscuit\* and Bone\* (Allow 3 weeks delivery) Others\*: (Allow 6 to 8 weeks delivery) Chromotherapy 1 light (Specify trim color) 17.99999.0000.00 Chromotherapy 2 lights (Specify trim color) 17.99999.0001.00 Chromotherapy 4 lights (Specify trim color) 17.99999.0002.00 Handle (1) (centered overflow's opposite side) 95.7077.106.XX D105 Waste (20") Chrome 62.4020.102.60 Gel black neck pillow (12"x 4 1/4 x 1 1/4") 18.6000.100.20 Rayola\*\* (Specify control color) WHIRLPOOL OPTIONS A bathtub fitted with back jets may cause the pump to protrude by +/- 3" from the overall dimension. Pump is located behind seat (right side) Whirlpool Jet finish: Chrome, White, Biscuit, Bone Standard 110v Inline Heater (1) MASS-AIR/ACTIV-AIR OPTIONS Mass-Air Jet finish: White/Chrome Standard Biscuit/Chrome Bone/Chrome Others: Chrome/Chrome Activ-Air Jet finish: Chrome, White, Biscuit, Bone Standard Blower Hose extension 72" 95.5013.167.00 Blower Hose extension 96' 95.5013.168.00 144" Extension cord 95.3012.101.00 An extension cord and blower hose extension are necessary when the blower is

located more than 2' from the electronic control, not available on whirlpool combos.

\*Customized products, non cancellable, non returnable

\*\*Not available with a neck pillow.

# **PRODUCT DESCRIPTION:**

Adjustable feet Transitional style Gloss finish resistant to stains and discoloration Acrylic thermoformed and reinforced with fiberglass

,	
WATER CAPACITY:	IMMERSION:
72 gallons	16 1/4 po
BOX SIZE:	
68" x 37" x 25"	
NET WEIGHT:	GROSS WEIGHT:
62 lbs	79 lbs



#### **REV3666**

5 days

## Whirlpool

#### REV3666T

**REV3666M** 

Included: 6 turbo jets, 10 micro-rotating back jets, 13 A pump, two diverter valves and electronic control.



#### Mass-Air

Included: 21 (11-10) injectors, Optima blower 750W (1 1/2 h.p.) with 300W heating element and backlit electronic control.



#### Activ-Air

electronic control

**REV3666A** Included: 48 micro-jets, Optima blower 750W (1 ½ h.p.) with 300W heating element and backlit electronic control.

# Mass-Air/Whirlpool Combo

**REV3666C** Included: 6 turbo jets. 10 micro-rotating back jets. 11 Mass-Air injectors, 13 A pump, Optima blower 750W (1 1/2 h.p.) with 300W heating element, two diverter valves and backlit electronic control.

#### Activ-Air/Whirlpool Combo REV3666CA



Included: 6 turbo jets, 10 micro-rotating back jets, 36 Activ-Air micro-jets, 13 A pump, Optima blower 750W (1 1/2 h.p.) with 300W heating element, two diverter valves and backlit

#### Mass-Air/Activ-Air Combo REV3666CMA



Included: 48 Activ-Air micro-jets, 11 Mass-Airinjectors, two Optima blowers 750W (1 ½ h.p.) with 300W heating element and backlit electronic control.

#### Activ-Air/Mass-Air/Whirlpool Combo REV3666TAM



Included: 6 turbo jets, 10 micro-rotating back jets, 36 Activ-Air micro-jets, 11 Mass-Air injectors, 13 A pump,two Optima blowers 750W (1 1/2 h.p.) with 300W heating element, two diverter valves and backlit electronic control



COMPLIANCE ATTESTATION Standard bathtubs CAN / CSA.B45.5 Hydromassage Standards CAN / CSA.B45.10 / CSA.C22.2 / UL-1795



### Certification ECORESPONSIBLE

First manufacturer of bathroom products in North America to be certified ecoresponsible.





Phone: (450) 773-7058 - produitsneptune.com



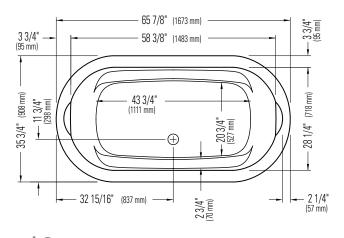


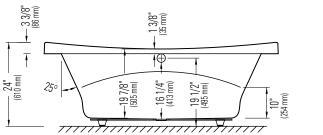


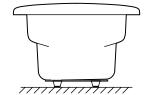


# **REVELATION 3666**

Bathtub







\*A bathtub fitted with back jets can cause the pump to protrude by approximately 3" from the overall dimension.

\*\*All dimensions are approximate and subject to change without notice. Please refer to the installation guide before beginning the installation