

Sink Dimensions

Dimensions: Ø17" x 6"

Features

- Solid Tempered Glass
- Vessel Sink
- 19mm Thickness
- 1 3/4" Drain Hole Size
- Without Overflow

CODES/STANDARDS:

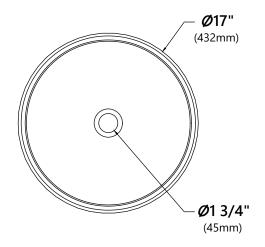
Product Certification

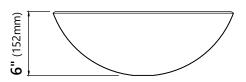
cUPC certified, MASS Approved, ADA compliant



Warranty

Kraus Limited Lifetime Warranty see website for details www.kraususa.com





KVF-1200

Single Lever Vessel Bathroom Faucet



Faucet Dimensions

Overall Height: 12 1/8" Overall Width: 2 1/4" Spout Height: 8 1/8" Spout Reach: 5 1/8"

Features

- Brass Body
- Lead Free Brass Waterway
- Flow Rate 1.2gpm (4.5L/min) @ 60 psi
- 25mm Ceramic Cartridge
- 29.5" Flexible Nylon Integrated Waterlines
- TPI of aerator in the Spout M18.5*1
- Soft-touch Silicone Aerator
- Dome Shaped Screen Washer
- Ø1 1/4" Shank

Accessories Included

- Pop-Up Drain
- Hex Wrench
- Aerator Key

Available Finishes

- Chrome
- · Matte Black
- Spot Free Brushed Nickel
- Oil Rubbed Bronze

CODES/STANDARDS:

Product Certification

cUPC (ASME A112.18.1/CSA B125.1)

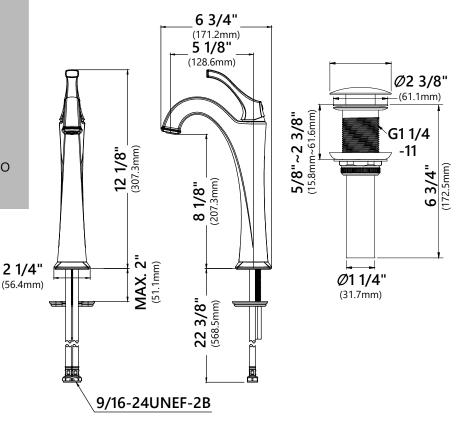
NSF/ANSI Standard 61 and 372 certified by IAPMO

AB1953, MASS, DOE, CEC, ADA

Warranty

Kraus Limited Lifetime Warranty see website for details www.kraususa.com





MR-1

Mounting Ring



Mounting Ring Dimensions

Overall Dimensions: Ø3 1/8" x 3/8"

Features

- Brass Construction
- Designed to Use with Above Counter Vessel Sinks without Overflow
- Fits Standard Drain Assembly without Overflow

Available Finishes

- Chrome
- Gold
- Oil Rubbed Bronze
- Satin Nickel



Warranty

Kraus Limited Lifetime Warranty see website for details www.kraususa.com

