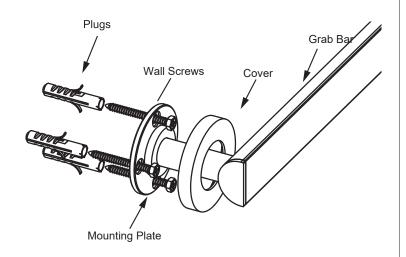
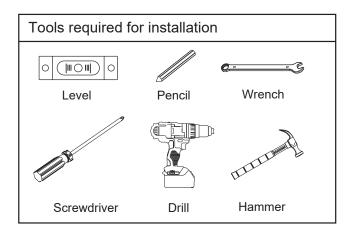


PORTO COLLECTION

GRAB BAR

AVAILABLE IN: 12"/18"/24"/36"/42" 1379512/9518/9524/9536/9542

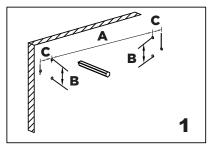




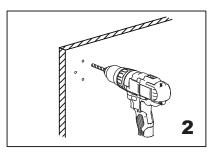
A=Plate TOP holes center to center distance B=Plate TOP hole to BOTTOM hole distance C=Plate TOP/BOTTOM holes to MID hole distance

	Sizes (Inches/mm)		
Product Code	Α	В	C
2779512	11 3/4" /300	1 3/4"/45	1″/22.5
2779518	17 3/4"/450	1 3/4"/45	1"/22.5
2779524	23 5/8"/600	1 3/4"/45	1"/22.5
2779536	35 1/2"/900	1 3/4"/45	1"/22.5
2779542	42 1/8"/1070	1 3/4"/45	1"/22.5


Fig.1



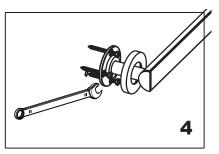
Mark (on the wall) locations of plugs through mounting plate using a pencil, refer to Fig.1



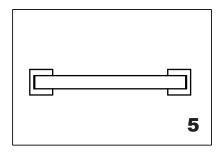
Drill 3/16" holes, make sure to keep drill level



Insert plugs into drilled holes, using a hammer to tap the plugs in, be careful not to break tile



Driver bolt nut directly into holes



Tighten the cover on the Mounting plate