



GENERAL

#14 gauge, type 304 (18-8), stainless steel multiple station wash sink. 1-1/2" (38mm) wide inward sloping top channel rims, with 2" (51mm) flat apron. Full length 10" (254mm) high backsplash. Exposed surfaces are hand blended to a uniform lustrous satin finish. Furnished with wall hangers and stainless steel support brackets.

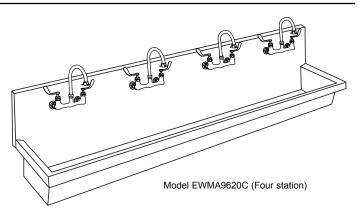
(CHECK MODEL SPECIFIED)

☐ EWMA9620C

FURNISHED COMPLETE WITH:

SUPPLY: **LK940GNO5T4H.** (Four) chrome plated mixing faucet with 4" (102mm) wrist blade handles, swing 5" (127mm) high gooseneck spout, vandal-resistant, anti-hose aerator.

DRAIN: **LK18B.** Stainless steel perforated strainer grid. 1-1/2" (38mm) O.D. x 4" (102mm) stainless steel tailpiece.



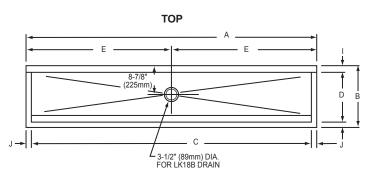
FOLLOWING MODEL DOES NOT INCLUDE SUPPLY AND DRAIN:

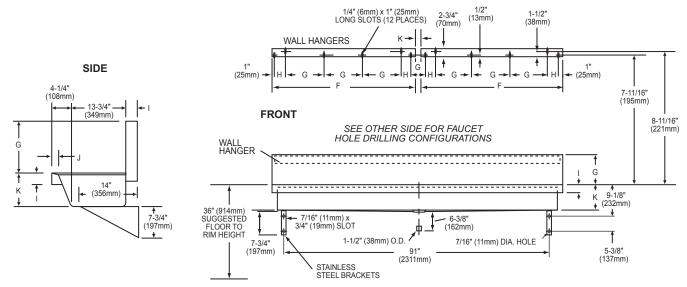
□ EWMA9620

SPECIFY FAUCET DRILLINGS AND LOCATION. (See other side for standard faucet hole drilling configurations.)

DIMENSIONS

Model Number EWMA9620					
DIMS.	in.	mm	DIMS.	in.	mm
Α	96	2438	G	10	254
В	20	508	Н	4	102
С	93	2362	ı	2	51
D	16 ¹ / ₂	419	J	11/2	38
E	48	1219	K	8	203
F	40	1016			





In keeping with our policy of continuing product improvement, Elkay reserves the right to change product specifications without notice.

3-17J



HOLE DRILLING CONFIGURATIONS

